







**JHWSD-620**  
**1/2 Drive Deep Socket, High**  
**Polished Chrome Finish, 6 Point,**  
**5/8**



PRODUCT DETAILS

- SUPERTORQUE® lobular openings for greater turning power without deforming the fastener
- Designed for maximum engagement on 6 point fasteners

PRODUCT ATTRIBUTES

Product			A	B	C	D	E		F	
JHWSD-620	1/2 in	5/8 in	3-1/4 in	29/32 in	29/32 in	15/32 in	2-7/16 in	19/32 in		0.36 lb