







JHW14-622
**1/2 Drive Deep Impact Socket 6-
Point 11/16", Black Industrial
Finish**



PRODUCT DETAILS

- SUPERTORQUE® lobular openings for greater turning power without deforming the fastener
 - Designed for maximum engagement on 6 point fasteners
- Suitable for use with pneumatic and electric impact wrenches
 - Specially heat treated for impact use to provide long life, safety, and durability

PRODUCT ATTRIBUTES

Product			A	B	C	D	E		F	
JHW14-622	1/2 in	11/16 in	3-1/4 in	1-1/16 in	1-1/16 in	1/2 in	2 in	5/8 in	1/2 in	0.49 lb