



JHW35522





**1/2 Drive 11/16 Shallow Impact
Socket 12 Point, Black Industrial
Finish**



PRODUCT DETAILS

- SUPERTORQUE® lobular openings for greater turning power without deforming the fastener
- Designed for maximum engagement on 6 and 12 point fasteners
- Suitable for use with pneumatic and electric impact wrenches
- Specially heat treated for impact use to provide long life, safety, and durability
- Drive end features pin retention hole and groove

PRODUCT ATTRIBUTES

Product			A	B	C	D	E		F	
JHW35522	1/2 in	11/16 in	1-1/2 in	1 in	1 in	1/2 in		1/2 in		0.19 lb