







JHW4-636
1/2" Drive Standard Impact Socket
6-Point 1-1/8", Black Industrial
Finish



PRODUCT DETAILS

- SUPERTORQUE® lobular openings for greater turning power without deforming the fastener
- Designed for maximum engagement on 6 point fasteners
- Suitable for use with pneumatic and electric impact wrenches
- Specially heat treated for impact use to provide long life, safety, and durability

PRODUCT ATTRIBUTES

Product			A	B	C	D	E		F	
JHW4-636	1/2 in	1-1/8 in	2 in	1-5/8 in	1-5/8 in	1-1/4 in	1-9/32 in	1-1/8 in		0.68 lb